

LT5001 0.5 – 1 GHz Limiter

FEATURES

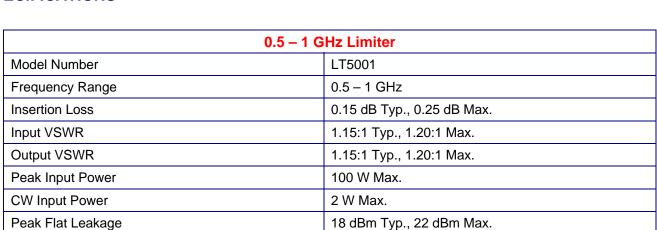
- Low Insertion Loss
- Low VSWR
- Mounting Hole Option
- Customer Design Available

SPECIFICATIONS

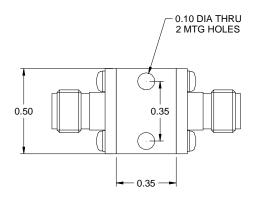
CW Flat Leakage

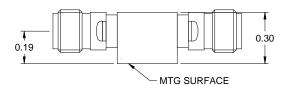
Connector Type

Impedance



50 ohm.





Design to meet the following environmental specifications (verification optional)

SMA Female (other connector available on request)

1. Operating Temp: -55°C to +85°C

15 dBm Typ., 18 dBm Max.

- 2. Storage Temp: -65°C to +125°C
- 3. Shock: MIL-STD-202F, M213, Cond B
- 4. Altitude: MIL-STD-202F, M105, Cond B
- 5. Vibration: MIL-STD-202F, M204, Cond B
- 6. Thermal Shock: MIL-STD-202F, M107, Cond A
- 7. Temp. Cycle: MIL-STD-202F, M105C, Cond D
- 8. Humidity: MIL-STD-202F, M103, Cond B (Non-standard, optional with Hysol epoxy seal)

Standard Finishing: Rugged aluminum housing, optional finishing with blue epoxy paint per MIL-C-22750 available on request.

Note

- 1. SMA male/female combination available on request
- Part number for different SMA combination is as follow
 - Add "M" suffix for SMA male to male Add "MF" suffix for SMA male to female
- 3. Other connector type available on request
- 4. The CW Leakage is measured at 1W input power
- 5. Power handling is linearly derated from full power at 25 °C to zero at +150 °C with excellent heat sink

