

LTV530 0.05 – 0.3 GHz Limiter

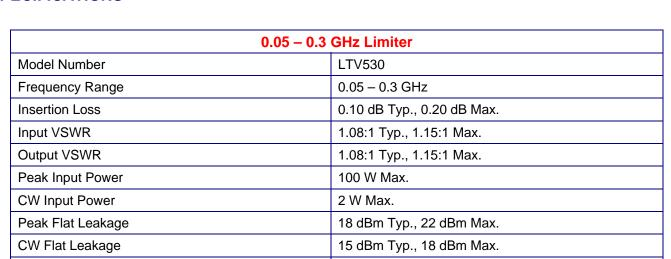
FEATURES

- Low Insertion Loss
- Low VSWR
- Mounting Hole Option
- Customer Design Available

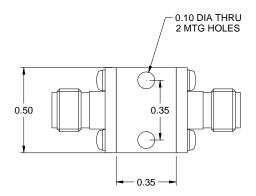
SPECIFICATIONS

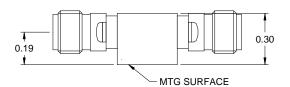
Impedance

Connector Type



50 ohm.





Design to meet the following environmental specifications (verification optional)

SMA Female (other connector available on request)

- 1. Operating Temp: -55°C to +85°C
- 2. Storage Temp: -65°C to +125°C
- 3. Shock: MIL-STD-202F, M213, Cond B
- 4. Altitude: MIL-STD-202F, M105, Cond B
- 5. Vibration: MIL-STD-202F, M204, Cond B
- 6. Thermal Shock: MIL-STD-202F, M107, Cond A
- 7. Temp. Cycle: MIL-STD-202F, M105C, Cond D
- 8. Humidity: MIL-STD-202F, M103, Cond B (Non-standard, optional with Hysol epoxy seal)

Standard Finishing: Rugged aluminum housing, optional finishing with blue epoxy paint per MIL-C-22750 available on request.

Note

- 1. SMA male/female combination available on request
- Part number for different SMA combination is as follow

Add "M" suffix for SMA male to male Add "MF" suffix for SMA male to female

- 3. Other connector type available on request
- 4. The CW Leakage is measured at 1W input power
- 5. Power handling is linearly derated from full power at 25 °C to zero at +150 °C with excellent heat sink